NISTS 2022

FROM MOMENT TO MOVEMENT: SHAPING THE FUTURE OF TRANSFER FEBRUARY 2-4 | ST. LOUIS • FEBRUARY 23-24 | VIRTUAL

The following presentation was given at the 20th Annual Conference for the National Institute for the Study of Transfer Students. In some cases, photos have been removed to avoid possible copyright infringement. Please cite responsibly and direct questions to the original presenter(s).

Educational Session

2358 - It Takes All Of Us: Creating Cross-Campus Partnerships to Support Transfer Student Success

Partnerships and Collaboration, Leadership and Strategic Planning

Through intentional institutional partnerships, we have developed a campus culture that is eager to welcome and assist transfer students from application to graduation. Developing this culture has shaped the future of transfer, increasing our transfer enrollment to an all-time high. In this presentation, we will share the steps necessary to fostering collaboration between student affairs professionals and academic departments and provide insight into the challenges and celebrations we experienced along the way!

Shelby Burroughs, Coordinator of Transfer Services

Lara Swanson, Associate Director of Transfer & Adult Student Admissions

Colorado Mesa University

It Takes All of Us

Creating Cross-Campus Coalitions for Transfer Student Success

LARA SWANSON

Associate Director of Transfer Services Colorado Mesa University

SHELBY BURROUGHS

Manager of Transfer Services Colorado Mesa University

LEARNING GOALS

- 1. <u>Identify the obstacles</u> that are challenging transfer students at your institution through discussion and responding to poll questions.
- 2. Evaluate and reflect on the processes or collaborations among student services and academic departments at your institution.
 - 3. <u>Design a plan</u> to assemble your own campus-wide transfer task force

WELCOME

OUR CAMPUS DEMOGRAPHIC

Grand Junction, Colorado

SERVING 14-COUNTY REGION OF WESTERN COLORADO

10,835

ENROLLMENT AT COLORADO MESA UNIVERSITY IN 2020

Half of Students

IDENTIFY AS FIRST-GENERATION

22%

PERCENTAGE OF STUDENTS IDENTIFY AS HISPANIC



OUR CAMPUS TRANSFER DEMOGRAPHIC

26%

PERCENTAGE OF TRANSFERS IN INCOMING CLASS*


56%

FIVE-YEAR AVERAGE CONVERSION OF ADMITTED TRANSFERS*

Psychology, Pre-Nursing, Pre-Business, Biology, Criminal Justice, Exercise Science

MOST POPULAR MAJORS AMONGST TRANSFER STUDENTS**





LET'S DISCUSS 3 MINUTES

With a partner or group, briefly discuss the following questions:

Where do transfer students struggle during their transition to your campus?

How accessible are your advisors, staff, and faculty members for incoming transfer students?

What classes or degrees are the most difficult for incoming transfer students to navigate at your institution?



What Did Our Team Reflect On?

Admissions

Communication
Preliminary Evaluation
Timely Decisions

Credit Transfer

Timely Evaluations
Self-Service Software
Working with Faculty

Advising

Availability
Transfer Training
Advising Upperclassmen

Orientation

Relevant Information Services Provided Welcome Week





Admissions

Communication
Preliminary Evaluation
Timely Decisions

What admissions process is most challenging for you when working with students who have transfer credits?





Credit Transfer

Timely Evaluations Self-Service Software Working with Faculty What advising process is most challenging for you when working with students who have transfer credits?





Advising

Availability
Transfer Training
Advising Upperclassmen

What credit evaluation/credit transfer process is most challenging for you when working with students who have transfer credits?






Orientation

Relevant Information Services Provided Welcome Week What student orientation process is most challenging for you when working with students who have transfer credits?


Creating Our Transfer Champions Team




Data Behind the Decision



Who Needs to be at the Table?



Creating Goals and Expectations for the Team



Assessing our Effectiveness

National Data Behind the Decision



80% of community college students want to earn a bachelor's degree



31% of them will transfer to a four-year institution



only 14% graduating with a bachelors within 6-years

Aspen Institute College Excellence Program, 2020





National
Data Behind the
Decision

53.3% of 2 to 4-year transfers occur during the third and fourth years of attendance.

31% during third year 22% during fourth year

National Student Clearinghouse, Transfer & Mobility Report, 2018

Institutional Data Behind the Decision

Example Data Request:

Institutional Research

Five-Year Average Data:

Admitted Students

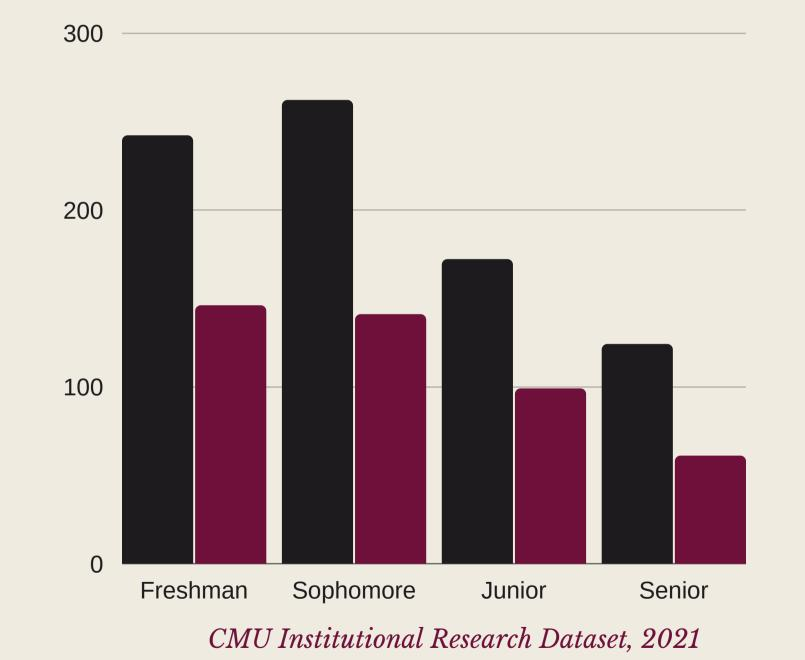
Enrolled Students

Registration Data

Other Data/Findings to Consider:

Conversations with students
What majors are students most interested in?
What institutions are my students transferring from?

FIVE-YEAR AVERAGE CONVERSION OF TRANSFER STUDENTS



Admissions Representatives

Recruitment and enrollment staff members who are working with transfer students daily.

Student Affairs Representatives

Advising, registrar, financial aid staff members who work with transfer students during their transition to campus.

Administrative Representatives

Executives from Academic Affairs, Student Affairs, Athletics, Enrollment Management

Academic Representatives

Academic department heads/deans, administrative assistants within departments, librarians

Who Needs to be at the Table?

Maximizing Meeting Times

Stakeholder Meetings

Biweekly, Virtual Meetings

Representative from Advising, Registrar, and Admissions

Topics Include:

Current Enrollment Trends
Communication/Outreach
Recruitment Plans
Registration Dates
Advising Dates and Trends
Credit Evaluation Trends

Full Team Meetings

Virtual Meetings, Twice a Semester

All Representatives Attend

Topics Include:

Current Enrollment Trends
Registration Trends/Hurdles
Upcoming Visitation Dates
Improving Faculty Advising
Hear from Transfer Students
Other Topics as Needed

Setting Goals for the Team

The same of the sa

Increase
Enrollment of
Transfer Students
by 5%
Year-Over-Year

Implement a
Faculty Advising
Model that Supports
the Unique Needs of
Transfer Students

Discover Solutions for Popular Courses and Degrees that Attract Transfer Students Create a Campus Community that is Ready for Transfer Students

STUDENT ENROLLMENT



Transfer Enrollment Increased 11% from Fall 2020 to Fall 2021, and Increased 1% from Fall 2019 to Fall 2021

FACULTY ADVISING



Transfer students are now assigned a faculty advisor by academic departments at the time of admission



COURSE AVAILABILITY

Expanding waitlists and reserving spots in popular courses for transfer students



CAMPUS CULTURE

National Transfer Student Week, Welcome Week events, MAVwelcome Orientation

Assessing Our Effectiveness





What Concerns Do You Have About Forming a Transfer Team on Your Campus?

Questions? Comments? Concerns?

LARA SWANSON

Associate Director of Transfer Services Colorado Mesa University lswanson@coloradomesa.edu

SHELBY BURROUGHS

Manager of Transfer Services Colorado Mesa University sburroughs@coloradomesa.edu

It Takes All of Us

Creating Cross-Campus Coalitions for Transfer Student Success

Thank you for joining us!